

## **Installing the Key**

 Install only once the Key has been scanned and the Bosch EasyControl app instructs you fit the key.



## Multiple product documentation

- Please read these instructions in conjunction with the following Instructions carefully before starting the installation.
  - Appliance Installation and Maintenance Instructions,
  - Bosch EasyControl Instructions,
  - Control Key Instructions,
  - Table Stand DS-1 Instructions

## Overview

- · Check delivery contents of controls pack.
- Choose installation location for EasyControl.
- Connect EasyControl to WLAN network.
- Download Bosch EasyContol app.
- · Register devices
  - EasyControl Scan QR code on front cover of Quick Install booklet and set up configurations.
  - Key Scan QR code on rear of Key and install prompt from EasyControl app.
- · Install key in appliance.

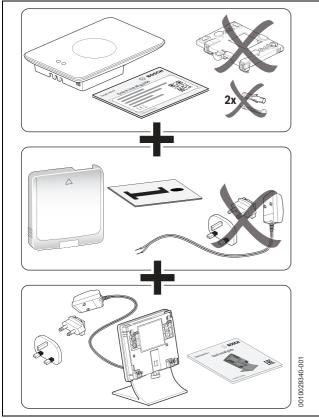


Fig. 1 Controls kit overview

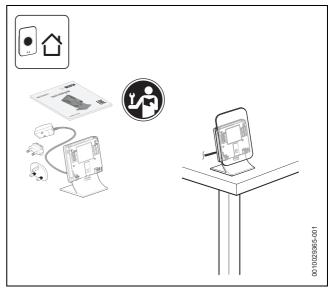


Fig. 2 EasyControl installation location

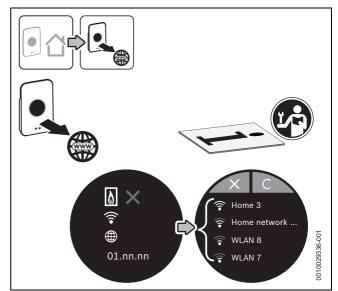


Fig. 3 Connecting to WLAN network

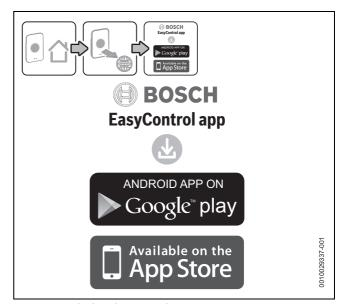


Fig. 4 Download Bosch EasyControl app

6 721 814 556 (2019/08) en

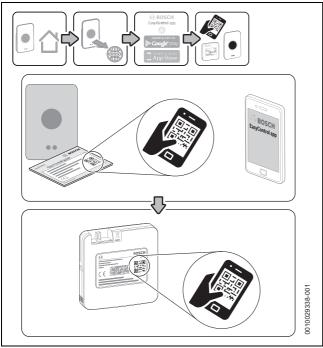


Fig. 5 Scan and register devices

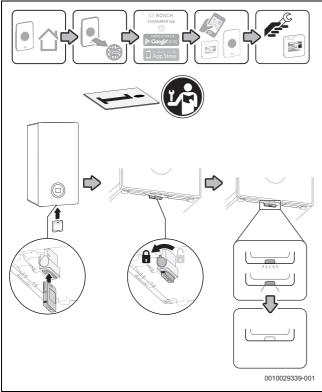


Fig. 6 Installing Key

## [en] Important notes on installation/assembly

The installation/assembly must be carried out by a qualified contractor, following these instructions and in compliance with the applicable regulations. Noncompliance with specifications can result in material damage and/or personal injury or fatality.

- Check that the contents of the delivery are undamaged. Only fit undamaged parts.
- ► Follow the applicable instructions for the other system components, accessories and spare parts.
- ► Before starting any work: disconnect the system from the power supply across all phases.
- ▶ Install all parts described for the device concerned.
- ▶ Do not reuse any parts that have already been fitted and replaced.
- ▶ Perform the required adjustments, functional tests and safety tests.
- ► Test any joints that carry gas, flue gas, water or oil for leaks.
- ► Document any alterations made.



Bosch Thermotechnology Ltd. Cotswold Way, Warndon Worcester WR4 9SW, United Kingdom worcester-bosch.co.uk

6 721 814 556 (2019/08) en 2